



ELECTRONIC TOUCHPAD/RFID LOCKS

CitiLoc®

Whether you are a first time homeowner or you are planning to update your existing home, you will be satisfied with what we offer at Philadelphia Hardware Group Inc. Our commitment is to provide a complete range of hardware products of exceptional value, great pricing and America's best selling

If you would like to learn more about PHG's product lines, please call us today. Our professional staff is available to assist you Monday through Friday, 8 am - 5 pm PST. We look forward to providing you with products and services at a level beyond your highest expectations.

styles. PHG has a wide selection of styles and finishes to fit all your building needs.



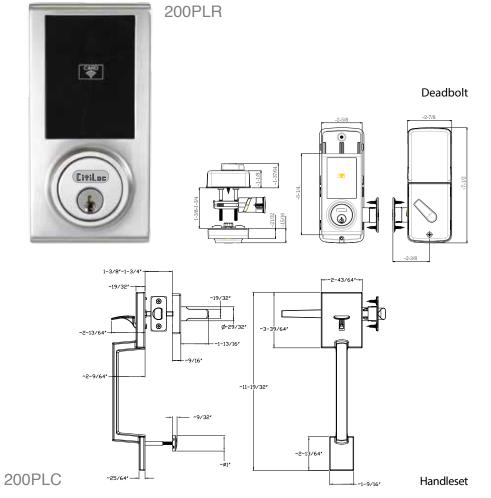




deadbolt dimensions -







keypad features ————

- Provides the convenience of keyless access.
- Operate by RFID card, Touchpad or mechanical key.
- Auto locking function.
- Auto latch bolt locking detection prevents any incomplete door locking.
- Powered by Four AA (1.5V) Alkaline batteries.
- Designed to fit standard door prep ø 2-1/8" cross bore. No extra mounting hole required.

- RFID 13.56MHz RFID card storage up to 99 user card.
- TOUCHPAD up to 30 different user codes for door access.
- User codes length 4-10 digits.
- User RFID card or codes can be deleted individually or all at once.
- Easy to restore factory settings.
- Security protection for invalid RFID or code input.
- Low power consumption and low battery notification.
- LED illumination, able to operate in the dark.

Suggested Combination

deadbolt specification ——

function Single Cylinder Deadbolt door prep Cross bore: 2-1/8"

Edge bore: 1"

Adjustable 2-3/8" and 2-3/4"

door Fits 1-3/8" ~ 1-3/4"

thickness

backset

cylinder KW1 standard.

faceplate 1" x 2-1/4" round corner, and Drive-In. strike 9117 - 1-3/4" x 2-1/4" full lip strike

latch Full 1" throw, Stainless steel bolt with hardened steel rod insert.

> Adjustable 4-way design, standard with Mortise round corner, can

be changed to Drive-In latch.

door Reversible, electronic detection.

handing

deadbolt type -

200PLC Touch Pad Deadbolt with RFID 200PLR RFID Deadbolt







ELECTRONIC KEYPAD LOCKS KEYPAD



keypad features ———

- Provides the convenience of keyless access.
- Operate by keypad or mechanical key.
- Auto locking function.
- Powered by Four AA (1.5V) Alkaline batteries.
- Designed to fit standard door prep 2-1/8" cross bore. No extra mounting hole required.
- One Programming Code for setting functions,
 LED illumination, able to operate in the dark.

up to 6 different user codes for door access.

- User codes length 4-10 digits.
- User codes can be deleted individually or all at once.
- Easy to restore factory settings.
- Security protection for invalid code input.
- Low power consumption and low battery notification.



lever specification -

function Entrance

door prep Cross bore: 2-1/8"

Edge bore: 1"

backset Adjustable 2-3/8" and 2-3/4"

door Fits 1-3/8" ~ 1-3/4"

thickness

cylinder SC1 standard.

faceplate 1" x 2-1/4" round corner, and Drive-In. strike 9103 - 1-3/4" x 2-1/4" full lip strike,

round corner.

latch 1/2" throw. Adjustable 4-way design.

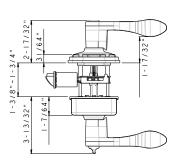
Standard with Mortise round corner, can be changed to Drive-In latch.

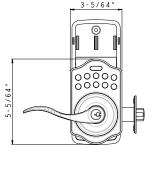
lever style Royal (RY) door Reversible Lever

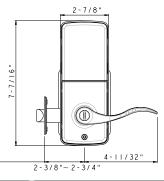
handing

500PT-RY-US15 Entrance 3 4 5 7890

lever dimensions







Lever

deadbolt specification ——

function Single Cylinder Deadbolt door prep Cross bore: 2-1/8"

Edge bore: 1"

backset Adjustable 2-3/8" and 2-3/4"

door Fits 1-3/8" ~ 1-3/4"

thickness

cylinder SC1 standard.

faceplate 1" x 2-1/4" round corner, and Drive-In. strike 9117 - 1-3/4" x 2-1/4" full lip strike latch Full 1" throw, Stainless steel bolt with

hardened steel rod insert.

Adjustable 4-way design, standard with Mortise round corner, can be changed

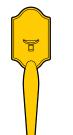
to Drive-In latch.

door handing Reversible, electronic detection.

Suggested Combination







Handleset



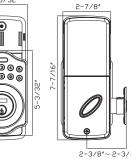


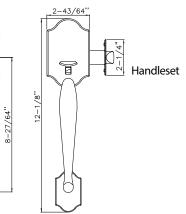




Deadbolt

dimensions







2-41/64"

2-31/64







CitiLuc® Contemporary Lever & Deadbolts

CitiLoc® Entrance Handlesets 400 Series

QUALITY

- a All metal construction
- b All exposed components are brass or stainless steel
- c Nickel plated brass key

2 SECURITY

- a 5 pin tumbler cylinder
- Solid brass cylinder core
- c Adjustable 2³/8" or 2³/4" backset dead latch on entrance function

FUNCTIONS AVAILABLE

- a Entrance Set -
- 101 Passage Set -
- Privacy Set -102
- d Dummy 113
- e Single Cylinder Deadbolt -200S
- f One Sided (Half Bore) -205S

4 KEYING

a KA, KD, MK, MCK

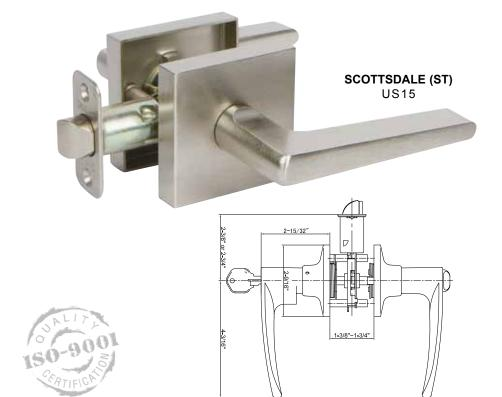
5 CONVENIENCE

- a Cylinder removable for rekeying
- Adj. for $1^3/8$ " ~ $1^3/4$ " door thickness
- $2^{3/8}$ " ~ $2^{3/4}$ " adjustable backset
- d Easy installation
- e Cylinders available in both "K" Way(5 pin) & "S" C-Way (5 pin)

FINISHES AVAILABLE

- a Bright Chrome US26
- Satin Nickel US15
- c Tuscany Bronze US12P

"CitiLoc" " levers are exquisitely designed with free-flowing curves and smooth edges. They add a stylish touch while making doors easier to open and close.







AVAILABLE FINISHES

- 1 QUALITY
 - a All metal construction
- b Nickel plated brass key
- 2 SECURITY
 - a Full 1" throw deadbolt
 - b 5 pin tumbler cylinder
 - c Hardened steel rod insert prevents sawing
- **3 FUNCTIONS AVAILABLE**
 - a Single Cylinder Deadbolt -200S

0

- b Double Cylinder Deadbolt -200S
- 4 KEYING
 - a KA, KD, MK, MCK

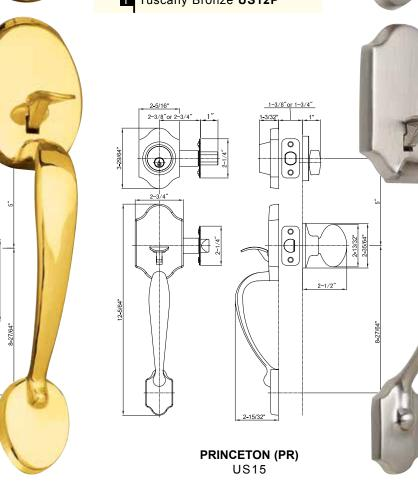


- 5 CONVENIENCE
 - a Cylinder removable for rekeying
 - Adj. for $1^3/8$ " ~ $1^3/4$ " door thickness
 - $2^{3}/8$ " ~ $2^{3}/4$ " adjustable backset
 - Easy installation
 - e Cylinders available in both "K" Way (5 pin) & "S" C-Way (5 pin)



- a Bright Brass US3
- b Bright Chrome US26
- c Antique Brass US5
- d Pewter US15A





- · Elegance and affordability.
- Available in two distinctive styles to compliment a range of home décor.

CORNELL (CO)

US3

 Split finishes and other interior styles are optional upon request.













AVAILABLE FINISHES



1-800-545-2309

CitiLuc® Knob Design Lockset 100 Series

QUALITY

- a All metal construction
- b All exposed components are brass or stainless steel
- c Nickel plated brass key

SECURITY

- a 5 pin tumbler cylinder
- Solid brass cylinder core
- c Adjustable 2³/8" or 2³/4" backset dead latch on entrance function

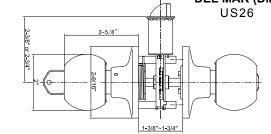
FUNCTIONS AVAILABLE

- a Entrance Set -
- Passage Set -101
- Privacy Set -102
- d Bathroom Set-103 115

e Dummy

"LitiLoc" knobs offers outstanding strength and durability at a reasonable price. The elegant designs are highlighted by natural curves for comfort and ease of turning. This series is composed entirely of metal and features "easy-install" thus reducing installation time.







a KA, KD, MK, MCK

5 CONVENIENCE

- a Cylinder removable for rekeying
- Adj. for $1^3/8$ " ~ $1^3/4$ " door thickness
- $c 2^{3/8}$ " ~ $2^{3/4}$ " adjustable backset
- Easy installation
- e Cylinders available in both "K" Way(5 pin) & "S" C-Way (5 pin)

FINISHES AVAILABLE

- a Bright Brass US3
- b Bright Chrome US26
- Antique Brass US5
- Pewter US15A
- Satin Nickel US15
- f Tuscany Bronze US12P
 - BENTON only available in US3 and US15



1-800-545-2309

1 QUALITY

- a Metal construction
- b Nickel plated brass key

2 SECURITY

- a 5 pin tumbler cylinder
- b Solid brass cylinder core
- c Adjustable 2³/8" or 2³/4" backset dead latch on entrance function

3 FUNCTIONS AVAILABLE

- a Entrance Set -500
- 501 b Passage Set -
- c Privacy Set -502 503
- d Bathroom Sete Dummy 515
- f Entrance Push Button 500TP
- g Privacy Push Button 502TP * Not all styles are available with push button

4 KEYING

a KA, KD, MK, MCK

5 CONVENIENCE

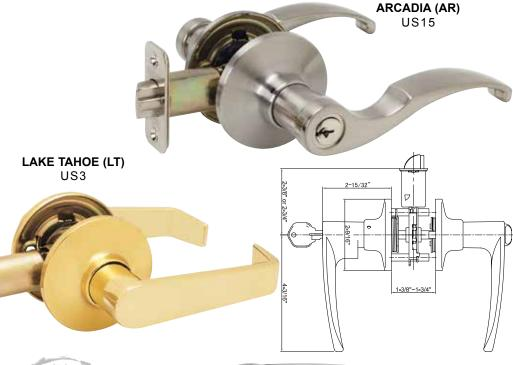
- a Cylinder removable for rekeying
- b Adj. for $1^3/8$ " ~ $1^3/4$ " door thickness
- c $2^3/8$ " ~ $2^3/4$ " adjustable backset
- d Easy installation
- e Cylinders available in both "K" Way(5 pin) & "S" C-Way (5 pin)

FINISHES AVAILABLE

- a Bright Brass US3
- b Bright Chrome US26
- c Antique Brass US5
- d Pewter US15A
- e Satin Nickel US15 f Tuscany Bronze US12P
- Not all styles available in all finishes, please call to check

Our levers are exquisitely designed with free-flowing curves and smooth edges. They add a stylish touch while making doors easier to

CitiLuc® Lever Design Lockset 500 Series









US26





US5



US15















KNOB & LEVER AVAILABLE FINISHES



1-800-545-2309

CitiLuc® Lever Design Lockset 500 Series

CitiLoc® Parts

9111

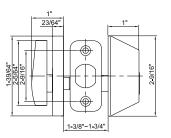
Rectangular 1-1/8" x 2-3/4"




CitiLuc® Single & Double Cylinder Deadbolt 200 Series

"LitiLuc" single and double cylinder function deadbolts are engineered precisely for years of reliable security. The all metal construction is featured in a variety of finishes to coordinate with other door hardware to enhance and highlight appearance.



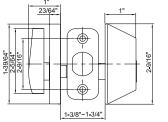






















US32D



9093 Adjustable 2-3/8" or 2-3/4" backset drive-in for deadbolt latch

9092 Adjustable 2-3/8" or

* UL Latch available



9073 Adjustable 2-3/8" or 2-3/4" backset mortise dead latch *UL Latch available



9075 Adjustable 2-3/8" or 2-3/4" backset drive-in



9074 Adjustable 2-3/8" or 2-3/4" backset mortise spring latch *UL Latch



9076 Adjustable 2-3/8" or 2-3/4" backset drive-in



LISTED UL latch optional



9103 Full lip with adjustable tab 1/4" radius

9112

Rectangular 1" x 2-1/4"



9102 Full lip with adjustable tab Square Corner 2-1/4"







Full lip 1/4" radius round corner 2-1/4"



9119F 9119 Full Lip Rectangular 1/4" radius 1/4" radius Security Strike 1-7/8" x 3-7/8" Security Strike 1-1/4" x 3-5/8"



9113

Rectangular

9782 Rectangular 1" x 2-1/4" Latch Plate

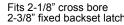


Rectangular 1/4" radius round corner 1" x 2-1/4"



Keying Kit

CitiLuc Sliding & Round Pocket Door Locks





Door Prep 2-1/4" H x 1-3/4" W notch



Privacy US15

FUNCTIONS



Passage



SPECIFICATIONS



1-3/8" ~ 1-3/4" door thick. Brass, stainless steel, or zinc alloy. 1" x 2-1/4" rectangular.



1-800-545-2309



1-800-545-2309

CitiLoc®

DISTRIBUTION BY:



Philadelphia Hardware Group Inc.

SAN DIEGO DISTRIBUTION CENTER

(Home Office) 6590 Top Gun Street San Diego, CA 92121 Tel: (858) 642-0450 Fax: (858) 642-0454

Toll Free Tel: 1-800-545-2309 Toll Free Fax: 1-800-828-0988 www.philihardware.com

CHICAGO DISTRIBUTION CENTER

3687 Darlene Court Aurora, IL 60504 Toll Free Tel: 1-800-545-2309

DALLAS DISTRIBUTION CENTER

4653 Leston Avenue, Suite 703

Dallas, TX 75247

Toll Free Tel: 1-800-545-2309

ATLANTA DISTRIBUTION CENTER

2319 Defoor Hills Road N.W. Atlanta, GA 30318

Toll Free Tel: 1-800-545-2309

Copyright ©2018 Philadelphia Hardware Group Inc. All rights reserved.