
ADVANIAGE EXIT DEVICES





Notice of Acceptance (NOA) No. 15-0629.03 Air Infiltration rating +/- 90 PSF Water Resistance rating +/- 90 PSF Florida Building Code: 20485









Introduction

Introduction



GENERAL INFORMATION

ADVANTAGE® exit devices are designed and manufactured in accordance to ISO9001 QMS and certified by BHMA. All ADVANTAGE® exit devices are UL Listed for panic hardware and fire safety hardware and meets the certification of ANSI A156.3. Grade 1.

All ADVANTAGE® exit devices offers superior security and durability for panic hardware while complying with Life Safety Codes (NFPA 101), Fire Safety Requirements (NFPA 80) and ANSI A117.1 Accessibility & ADA Requirements. Our products are suitable for high impact applications such as schools, universities, commercial and institutional buildings.

FEATURED DESIGN

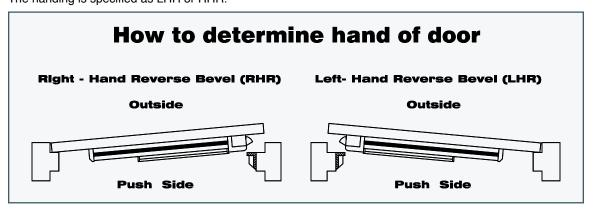
- · All rim type exit devices are non-handed.
- All surface vertical rod type exit devices are handed with field reversible option.
- All exit devices are furnished with wood and machine screws.
- · All fire rated exit devices are furnished with thru-bolts.
- Slotted mounting hole design on strike allows installer to make easy adjustment to align latch bolt with strike.
- All exit devices will cover standard hollow metal door with 161 cutout.

PRODUCT RANGE

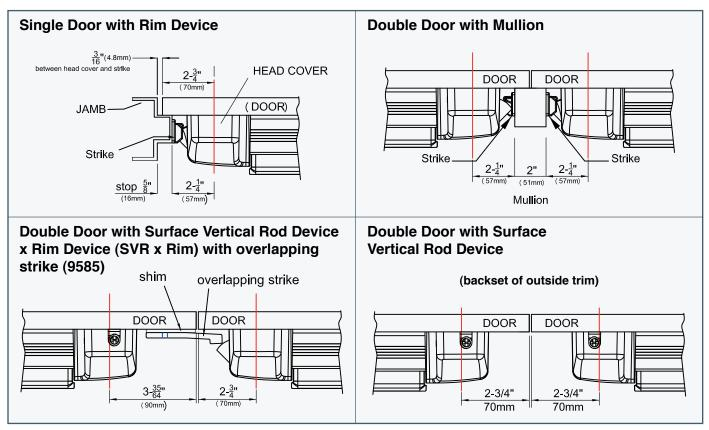


DOOR HANDING

The exit device is surface mounting from in interior side of the door panel. The handing is specified as LHR or RHR.



POPULAR APPLICATIONS



^{*} Drawing dimension is based on 9500/9700 series only. Not applicable to other series.

GLASS BEAD SHIM KIT

Glass Bead Shim Kit are used to raise the device from the door surface to accommodate glass light moulding.

CYLINDER DOGGING KIT

Cylinder Dogging Kit is available to replace standard dogging feature on non fire rated exit device.

ALARM KIT

Alarm Kit are available for all exit devices. It contains an internal horn that is activated when the touch bar is depressed.

The horn will sound continuously for certain period.

Alarm Kit can be armed or disarmed by key.



Lever Trim



Escutcheon Lever Trim

Thumbpiece

^{*} Kit is not available for all series. Please consult with PHG for options.



9800/F9800 Series **Grade 1 Mortise Exit Device**

Outside Trim, Strikes & Fillers, and Accessories for 9800

25-Year Warranty

ANSI GRADE 1

ANSI/BHMA A156.3-2014 Type 3

Exceeds 500,000 Cycles

UL Listed for "A" Label Doors Rated Up to 3 Hours UL10C Positive Pressure Rated Conforms to UBC 7-2 (1997) LISTED UL305 Listed for Panic Hardware **UL10B Neutral Pressure Rated**





When ordering a Mortise Lock Exit Device, it is recommend to choose a model of trims together and specify its lever design and finish. Example: 9800-36-908ELM-CT-US32D (Trim: 908ELM: Type 08 Escutcheon Trim)

SPECIFICATIONS

CERTIFICATIONS

- ANSI Grade 1 approved, exceeds 500,000 cycles.
- UL Listed for up to 3hrs on "A" label Fire Doors.
- · Comply with ANSI117.1 for accessible and usable Buildings and Facilities Standards.

DOOR FITTING

1-3/4"~ 2" thick standard.

DOOR WIDTH

- 36", rail can be cut from the end to fit door size down to 30".
- 48", rail can be cut from the end to fit door size down to 40". **MOUNTING HEIGHT**
- 39-3/16" from CL of Mortise Latch case to finished floor. **STRUCTURE**
- Head Cover Plated Zinc Alloy.
- Chassis Steel or Stainless Steel.
- End Cap Plated Zinc Alloy.
- Rail Assembly Heavy Gauge Extruded Aluminum.

LATCH CASE

- Standard ANSI Size with faceplate 8" x 1-1/4".
- Backset 2-3/4" standard for ANSI Mortise Latch Case.
- Latch Bolt Stainless Steel, 3/4" throw with auxiliary deadlocking latch.

STRIKE

Stainless Steel, 4-7/8" x 1-1/4" x 3/32" ASA strike, curve lip. (9109M)

- 9800 Furnished with wood & machine Screws.
- F9800 Sex nuts and bolts (SNB).

- US32D (630) with anodized US26D aluminum body.
- · US10B (613) Oil Rubbed Bronze.
- · Special order for US26 (625) Polish Chrome.

HANDING

· Reversible non-handed.

DOGGING

Standard for 9800.

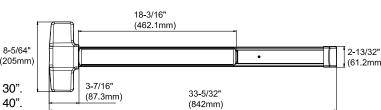
Cylinder Dogging Kit 9CD36/9CD48 available.

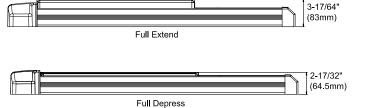
3

Alarm Kit 9AK36/9AK48 available.

DIMENSIONS

Projection: 3-17/64" maximum, 2-17/32" dogged. Overall Size: 8-5/64" Height x Width 33-5/32" or 45-5/32".

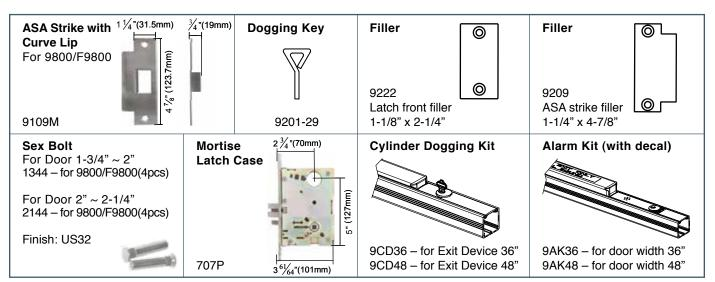




900ELM Heavy Duty **Escutcheon Lever Trim** Finish: US32D, US10B Functions(ANSI): 908ELM Entrance(08) 914ELM 90° Offset Passage(14) 903ELM **Door Pull** Using Square Spindle Night Latch(03) 1" Dia. S1010 - 10" CTC 902ELM 10-5/8" S1012 - 12" CTC Dummy(02) Stock Levers:

STRIKES & ACCESSORIES

OUTSIDE TRIMS





9900/F9900 Series Grade 1 Concealed V/R (CVR) Exit Device

Outside Trim, Strikes & Fillers, and Accessories for 9900

25-Year Warranty

ANSI GRADE 1

ANSI/BHMA A156.3-2014 Type 7 & 8

Exceeds 500,000 Cycles

UL Listed for "A" Label Doors Rated Up to 3 Hours UL10C Positive Pressure Rated Conforms to UBC 7-2 (1997) LISTED UL305 Listed for Panic Hardware **UL10B Neutral Pressure Rated**

Comply with ANSI117.1 for Accessible and Usable Buildings and Facilities Standards

DIMENSIONS

2-3/16" 1-1/8" 1-1/8"

8-5/64

(205mm)

1-1/8" 1-1/8" 1-21/32" 1-21/32" 1"

88**[]**88

Projection: 3-17/64" maximum, 2-17/32" dogged.


3-7/16"

(87.3mm)

Overall Size: 8-5/64" Height x Width 33-5/32" or 45-5/32".

18-3/16"

33-5/32"



SPECIFICATIONS

CERTIFICATIONS

- ANSI Grade 1 approved, exceeds 500,000 cycles.
- UL Listed for up to 3hrs on "A" label Fire Doors.
- · Comply with ANSI117.1 for accessible and usable Buildings and Facilities Standards.

DOOR FITTING

• 1-3/4"~ 2" thick standard.

DOOR WIDTH

- 36", rail can be cut from the end to fit door size down to 30".
- 48", rail can be cut from the end to fit door size down to 40". **MOUNTING HEIGHT**
- 39-3/16" from CL of Mortise Latch case to finished floor. **STRUCTURE**
- Head Cover Plated Zinc Alloy.
- Chassis Steel or Stainless Steel.
- End Cap Plated Zinc Allov.
- Rail Assembly Heavy Gauge Extruded Aluminum. **LATCH BOLT**
- Top Latch: 3/4" throw.
- Bottom Latch: 1/2" throw.

STRIKE

· Stainless Steel, Stainless Steel Top: 9572C, Bottom: 9575.

FASTENERS

- 9900 Furnished with wood & machine Screws.
- F9900 Furnished with wood & machine Screws and extra Sex nuts and bolts (SNB).

FINISH

- US32D (630) with anodized US26D aluminum body.
- US10B (613) Oil Rubbed Bronze.
- Special order for US26 (625) Polish Chrome.

HANDING

· Reversible non-handed.

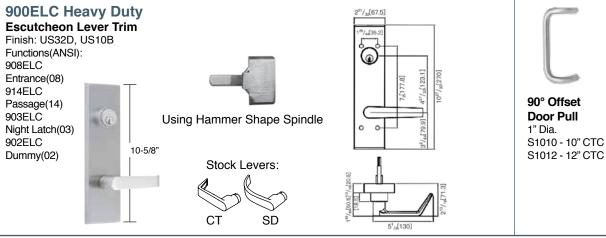
DOGGING

 Standard for 9900. Cylinder Dogging Kit 9CD36/9CD48 available.

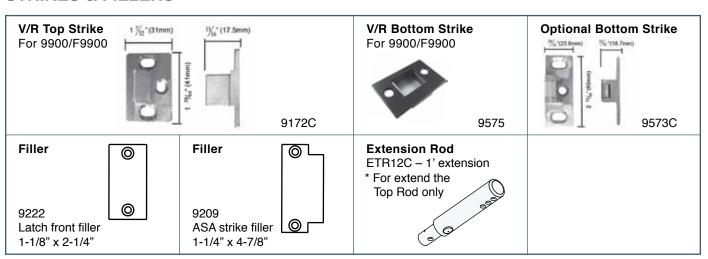
5

Alarm Kit 9AK36/9AK48 available.

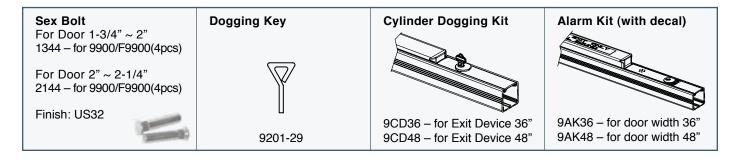
OUTSIDE TRIMS



STRIKES & FILLERS



ACCESSORIES





6

2-17/32"



9571 Shim

F9500 Series Grade 1 Rim Device F9700 Series Grade 1 V/R Exit Device

ANSI GRADE 1

ANSI/BHMA A156.3-2001 Type 1 & Type 2 Exceeds 500,000 Cycles

UL Listed for "A" Label Doors Rated Up to 3 Hours UL10C Positive Pressure Rated Conforms to UBC 7-2 (1997) LISTED UL305 Listed for Panic Hardware

UL10B Neutral Pressure Rated





NOA No. 15-0629.03 +/- 90 PSF Florida Building Code: 20485





SPECIFICATIONS

CERTIFICATIONS

- ANSI Grade 1 approved, exceeds 500,000 cycles.
- UL305 Listed for Panic Hardware.
- UL Listed for up to 3hrs on "A" label Fire Doors.
- UL10B Neutral Pressure rated.
- UL10C/UBC7-2(1997) Positive Pressure rated.
- Comply with ANSI117.1 for accessible and usable Buildings and Facilities Standards.

DOOR FITTING

- 1-3/4" thick standard.
- 5-3/8" min. stile width required for single door at 5/8" stop.
- 4-7/8" min. stile width required for double doors, and V/R x Rim Device with overlapping strike (9285).
- Mounting Height 41" from CL to finished floor.

DOOR WIDTH

- 36", rail can be cut from the end to fit door size down to 30".
- 48", rail can be cut from the end to fit door size down to 40".

DOOR HEIGHT

- 84" (7') Standard with 36" Door width.
- 96" (8') Standard with 48" Door width.
- 1' long Extension Rod available. (ETR12)

STRUCTURE

- Head Cover Plated Zinc Alloy.
- · Chassis Steel or Stainless Steel.
- End Cap Plated Zinc Alloy.
- Rail Assembly Heavy Gauge Extruded Aluminum.

LATCH BOLT

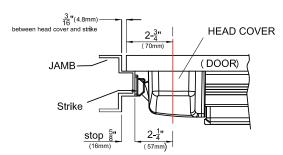
• Rim - Stainless Steel, 3/4" throw.

Automatic dead-latching by pressing down the Guard Bolt.

 V/R – Top: Stainless Steel, 19/32" throw. Bottom: Stainless Steel, 39/64" throw.

Mount with Outside Trim

Standard Backset 2-3/4" Stop 5/8"



9500/F9500 Series Grade 1 Rim Device 9700/F9700 Series Grade 1 V/R Exit Device



8

25-Year Warranty

SPECIFICATIONS

STRIKE

- Rim Solid Stainless Steel (9570). 1/8" Thick Steel Shim (9571) included for 1/2" Door Stop. Overlapping Strike (9585) for use on Rim Device with Surface Vertical Rod for Double Door.
- Top: Stainless Steel with roller. (9572)

Bottom: Stainless Steel with roller. (9573) Alternative Bottom Strike - 9574 & 9575.

FASTENERS

- · Furnished with wood & Machine screw.
- Thru-Bolts for F9500/F9700. (1346/1310)

- US32D on Head Cover, Touch Bar, End Cap, and Latch Cases.
- Mounting Rail is aluminum anodized US26D).

HANDING

- · Rim Reversible non-handed.
- V/R Standard with RHR or LHR, easily field reversible.

DOGGING

Standard for 9500/9700 only, Cylinder Dogging optional (with Dogging Kit – 9CD36 or 9CD48).

Alarm Kit available, Item code – 9AK36 or 9AK48.

DIMENSIONS

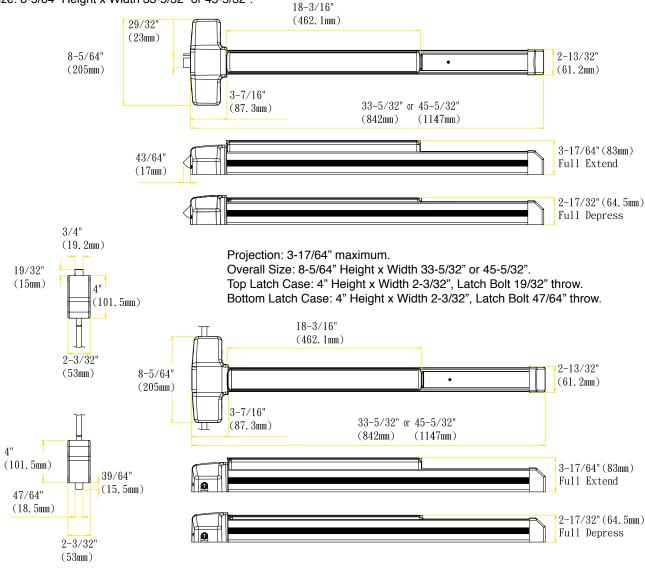
Projection: 3-17/64" maximum, 2-17/32" dogged.

Overall Size: 8-5/64" Height x Width 33-5/32" or 45-5/32".





9575 Mortise In the floor





9500/F9500 Series Grade 1 Rim Device 9700/F9700 Series Grade 1 V/R Exit Device

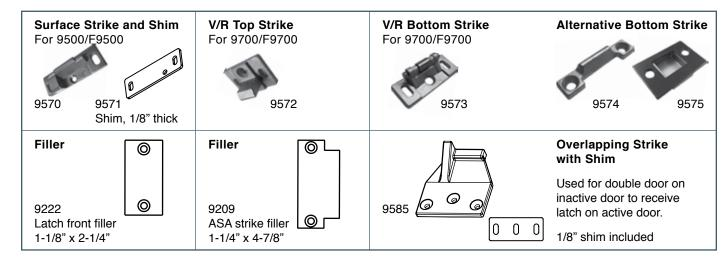
00/F8800 Series Grade 1 Rim Device 00/F8900 Series Grade 1 V/R Exit Dev



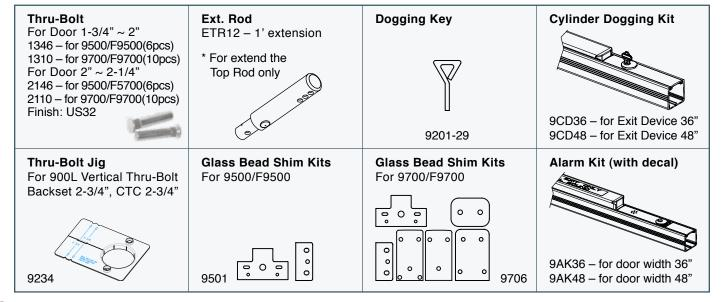
OUTSIDE TRIMS



STRIKES & FILLERS



ACCESSORIES



ANSI GRADE 1

ANSI/BHMA A156.3-2001 Type 1 & Type 2 Exceeds 500,000 Cycles



UL Listed for "A" Label Doors Rated Up to 3 Hours UL10C Positive Pressure Rated Conforms to UBC 7-2 (1997) LISTED UL305 Listed for Panic Hardware UL10B Neutral Pressure Rated

Comply with 25-Year Warranty ANSİ117.1 for Accessible and Usable Buildings and Facilities Standards





SPECIFICATIONS

CERTIFICATIONS

- ANSI Grade 1 approved, exceeds 500,000 cycles.
- UL305 Listed for Panic Hardware.
- UL Listed for up to 3hrs on "A" label Fire Doors.
- UL10B Neutral Pressure rated.
- UL10C/UBC7-2(1997) Positive Pressure rated.
- · Comply with ANSI117.1 for accessible and usable Buildings and Facilities Standards.

DOOR FITTING

- 1-3/4" thick standard.
- Rim 3/4"throw. Zinc Allov for fire rated. Stainless Steel for fire rated.
- V/R Top: 1/2" throw. Bottom: 1/2" throw.
- Mounting Height 41" from CL to finished floor.

DOOR WIDTH

- 36", rail can be cut from the end to fit door size down to 30".
- 48", rail can be cut from the end to fit door size down to 40".

DOOR HEIGHT

- 84" (7') Standard with 36" Door width.
- 96" (8') Standard with 48" Door width.

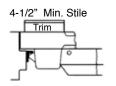
STRUCTURE

- Head Cover Plated Zinc Alloy.
- · Chassis Steel or Stainless Steel.
- End Cap Plated Zinc Alloy.
- Rail Assembly Heavy Gauge Painted Steel or Stainless Steel.

LATCH BOLT

- Rim 3/4" throw.
 - Automatic dead-latching by pressing down the Guard Bolt.
- V/R 1/2" throw.

Minimum Stile Requirements Single Door



Minimum Stile Requirements Double Door with Two Vertical Rod Type Exit Devices

3-1/2" Min. Stile



8800/F8800 Series Grade 1 Rim Device 8900/F8900 Series Grade 1 V/R Exit Device

Strikes & Fillers, and Accessories for 8800/8900



25-Year Warranty

SPECIFICATIONS

STRIKE

- Rim Zinc Alloy (9170) for non-fire rated, or Cast Brass (9177) for fire rated.
 1/8" Thick Steel Shim (9173) included for 1/2" Door Stop.
- V/R Top: Zinc Alloy (9171) for non-fire rated, or Cast Brtass (9179) for fire rated.
 Bottom: Zinc Alloy (9172) for non-fire rated, or Steel (9178-Mortise in type) for fire rated.
- Overlapping Strike (9285) for use on Rim Device with Surface Vertical Rod for Double Door.

FASTENERS

- Furnished with Wood & Machine screw.
- Thru-Bolts for F8800/F8900. (1346/1314)

FINISH

Aluminum, Duro, and US32D.

HANDING

- · Rim Reversible non-handed.
- V/R Standard with RHR or LHR, easily field reversible.
 DOGGING
- Standard for 8800/8900 non-fire rated type.

CYLINDER DOGGING

- 8800-36-CD & 8800-48-CD.
- 8900-3684-CD & 8900-4896-CD.

ALARM

Alarm Kit available.

DIMENSIONS

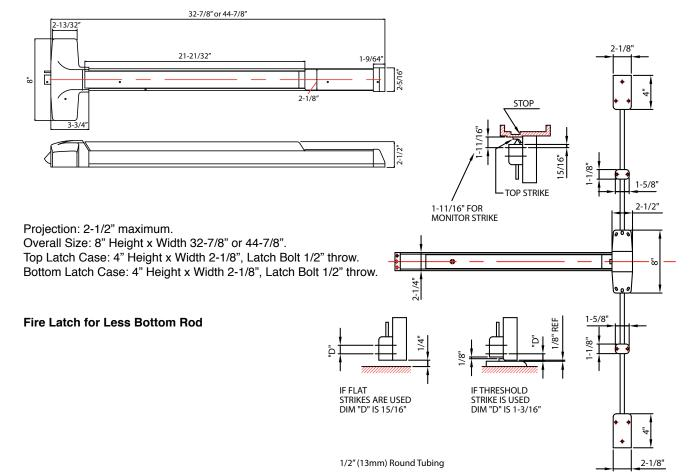
Projection: 2-1/2" maximum.

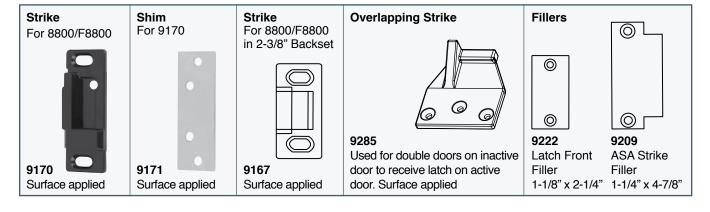
Overall Size: 8" Height x Width 32-7/8" or 44-7/8".

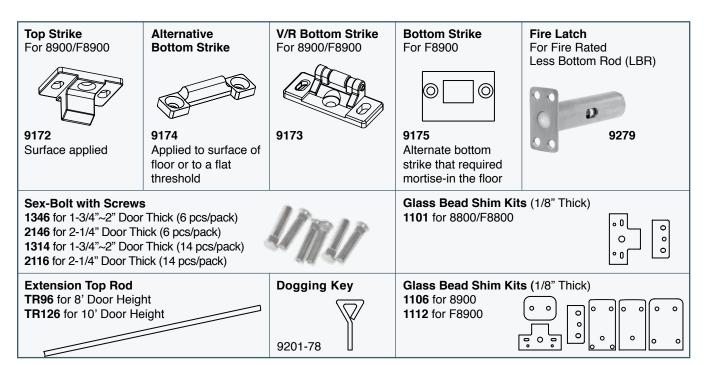




Cylinder Dogging
Applying for
Non-Fire Rated Exit Device







^{*} See Outside Trims on page 16



F7000 Series Grade 1 Rim Device F7100 Series Grade 1 V/R Exit Dev

7000/F7000 Series Grade 1 Rim Device 7100/F7100 Series Grade 1 V/R Exit Device

10-Year Warranty

ANSI GRADE 1

ANSI/BHMA A156.3-2001 Type 1 & Type 2 Exceeds 500,000 Cycles

UL Listed for "A" Label Doors Rated Up to 3 Hours UL10C Positive Pressure Rated Conforms to UBC 7-2 (1997) LISTED UL305 Listed for Panic Hardware **UL10B Neutral Pressure Rated**

Comply with ANSI117.1 for Accessible and Usable Buildings and Facilities Standards





Minimum Stile Requirements

4-1/2" Min. Stile

Minimum Stile Requirements

Type Exit Devices

Double Door with Two Vertical Rod

3-1/2" Min. Stile

Single Door

SPECIFICATIONS

CERTIFICATIONS

- ANSI Grade 1 approved, exceeds 500,000 cycles.
- UL305 Listed for Panic Hardware.
- · UL Listed for up to 3hrs on "A" label Fire Doors.
- UL10B Neutral Pressure rated.
- UL10C/UBC7-2(1997) Positive Pressure rated.
- Comply with ANSI117.1 for accessible and usable Buildings and Facilities Standards.

DOOR FITTING

- 1-3/4" thick standard.
- Rim 4-1/2" min. stile width for Single Door and 5/8" stop.
- V/R 4-1/2" minimum stile with outside trim.
 - 3-1/2" minimum stile without outside trim.
- Mounting Height 41" from CL to finished floor.

DOOR WIDTH

- 36", rail can be cut from the end to fit door size down to 30".
- 48", rail can be cut from the end to fit door size down to 40". **DOOR HEIGHT**
- 84" (7') Standard with 36" Door width.
- 96" (8') Standard with 48" Door width.

STRUCTURE

- Head Cover Plated Zinc Alloy.
- · Chassis Steel or Stainless Steel.
- End Cap Plated Zinc Alloy.
- Rail Assembly Heavy Gauge Steel or Stainless Steel.

LATCH BOLT

- Rim 3/4" throw.
 - Automatic dead-latching by pressing down the Guard Bolt.
- V/R 1/2" throw.

- Rim Zinc Alloy (9170) for non-fire rated, or Cast Brass (9177) for fire rated. 1/8" thick shim (9173) included for 1/2" door stop.
- V/R Top: Zinc Alloy (9171) for non-fire rated, or Cast Brass (9179) for fire rated. Bottom: Zinc Alloy (9172) for non-fire rated, or Steel (9178-Mortise in type) for fire rated.
- Overlapping Strike (9285) for use on Rim Device with Surface Vertical Rod.

FASTENERS

- · Furnished with wood & Machine screw.
- Thru-Bolts for F7000/F7100. (1346/1314)

FINISH

· Aluminum, Duro, and US32D.

SPECIFICATIONS

HANDING

- Rim Reversible non-handed.
- V/R Standard with RHR or LHR, easily field reversible.

DOGGING

Standard for 7000/7100 non-fire rated type.

CYLINDER DOGGING

- · 7000-36-CD & 7000-48-CD.
- 7100-3684-CD & 7100-4896-CD.

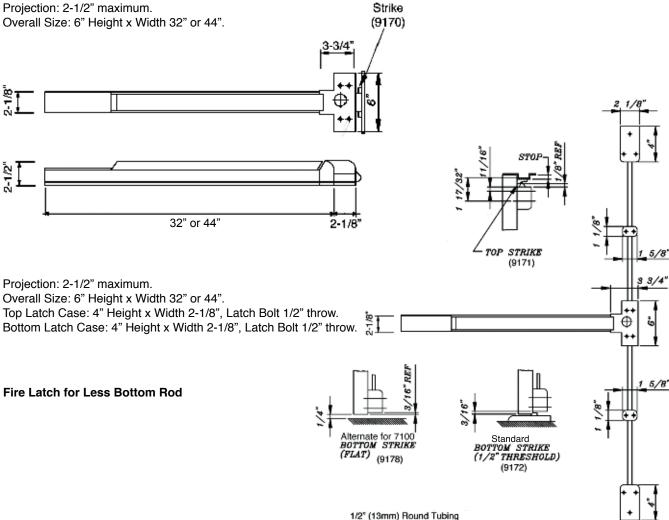
ALARM

Alarm Kit available, Item code – AK36 or AK48.



Cylinder Dogging Applying for Non-Fire Rated Exit Device

DIMENSIONS

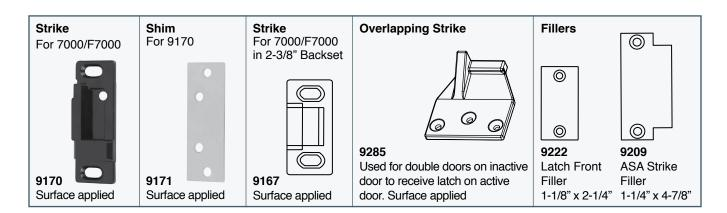


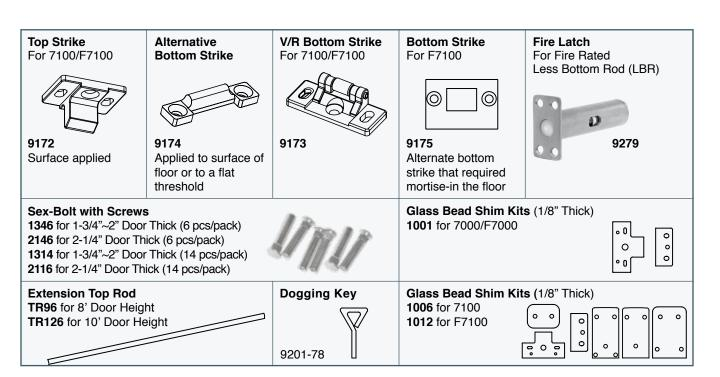


Strikes & Fillers, and Accessories for 7000/7100

Outside Trim Selections for 7000/7100, 8800/8900

· Cylinder: Solid Brass SC4 6-pins standard. KW1 5-pins optional. IC Core available (SFIC)









OUTSIDE PLATE TRIM 6110P available with mounting bracket

Trim is furnished with two mortise nuts and screws for 1-3/4" door standard. Optional for up to 2-1/4" doors.

Design trim will cover a 161 cutout. (For rim device only)

Finishes – Aluminum and Duro.

611OP Night Latch

615OP Dummy

630OP Cover Plate

For rim device only.

Outside by pull only.

Pull when dogged.

Key retracts latch bolt.

Covers 161 cutout.

ANSI function-02

ANSI function-03



F2500 Series Grade 1 Rim Device F2700 Series Grade 1 V/R Exit Device

2500/F2500 Series Grade 1 Rim Device 2700/F2700 Series Grade 1 V/R Exit Device



25-Year Warranty

2574

For Handicap

2575

Mortise In

the floor

2-%" Full Extend

1-23/2" Full Depress

ANSI GRADE 1

ANSI/BHMA A156.3-2001 Type 1 & Type 2

Exceeds 500,000 Cycles

UL Listed for "A" Label Doors Rated Up to 3 Hours UL10C Positive Pressure Rated Conforms to UBC 7-2 (1997) LISTED UL305 Listed for Panic Hardware **UL10B Neutral Pressure Rated**

Comply with ANSI117.1 for Accessible and Usable Buildings and Facilities Standards





SPECIFICATIONS

CERTIFICATIONS

- ANSI Grade 1 approved, exceeds 500,000 cycles.
- UL305 Listed for Panic Hardware.
- UL Listed for up to 3hrs on "A" label Fire Doors.
- UL10B Neutral Pressure rated.
- UL10C/UBC7-2(1997) Positive Pressure rated.
- Comply with ANSI117.1 for accessible and usable Buildings and Facilities Standards.

DOOR FITTING

- 1-3/4" thick standard.
- Rim 4-1/2" min. stile width for Single Door and 5/8" stop.
- V/R 4-1/2" minimum stile with trim.
 - 3-1/2" minimum stile without trim.
- Mounting Height 41" from CL to finished floor.

DOOR WIDTH

- 36", rail can be cut from the end to fit door size down to 30".
- 48", rail can be cut from the end to fit door size down to 40".

DOOR HEIGHT

- 84" (7') Standard with 36" Door width.
- 96" (8') Standard with 48" Door width.
- 1' long Extension Rod available. (ETR12)

STRUCTURE

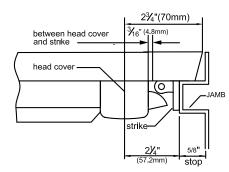
- Head Cover Plated Zinc Alloy.
- · Chassis Steel or Stainless Steel.
- End Cap Plated Zinc Alloy.
- · Rail Assembly Heavy Gauge Steel or Stainless Steel.

LATCH BOLT

- Rim Stainless Steel, 3/4" throw.
- V/R Top: Stainless Steel, 19/32" throw. Bottom: Stainless Steel, 21/32" throw.

Mount with Outside Trim

Standard Backset 2-3/4" Stop 5/8"



SPECIFICATIONS

- Rim Solid Stainless Steel (2570). 1/8" Thick Steel Shim (2571) included for 1/2" Door Stop.
- V/R Top: Stainless Steel with roller. (2572)
 - Bottom: Stainless Steel with roller. (2573) Alternative Bottom Strike 2574 & 2575.
- · Overlapping Strike (2285) for use on Rim Device with Surface Vertical Rod. **FASTENERS**
- · Furnished with wood & Machine screw.
- Thru-Bolts for F2500/F2700. (1345/1349)

FINISH

- · Aluminum, Duro, and US32D.
- **HANDING**
- · Rim Reversible non-handed.
- V/R Standard with RHR or LHR, easily field reversible.

DOGGING

Standard for 2500/2700 only, Cylinder Dogging optional (with Dogging Kit – 2CD36 or 2CD48).

²¹⁄32″ [⊥](16.5mm)

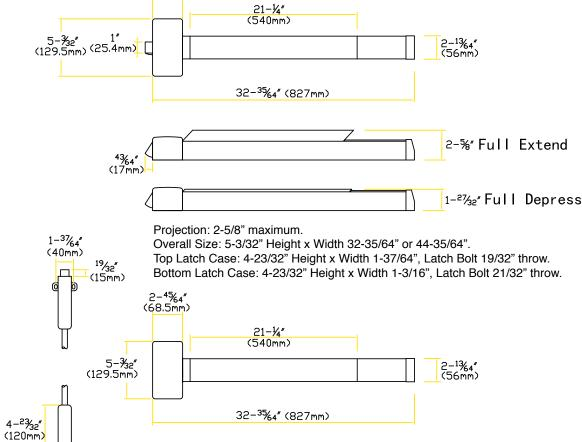
1-3/6" (30mm)

Alarm Kit available, Item code – 2AK36 or 2AK48.

DIMENSIONS

Projection: 2-5/8" maximum, 1-27/32" dogged.

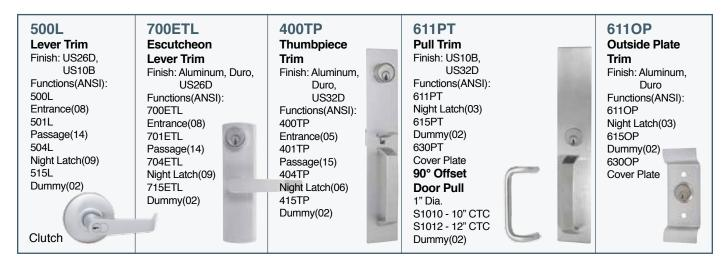
Overall Size: 5-3/32" Height x Width 32-34/64" or 44-34/64".





2500/F2500 Series Grade 1 Rim Device 2700/F2700 Series Grade 1 V/R Exit Device

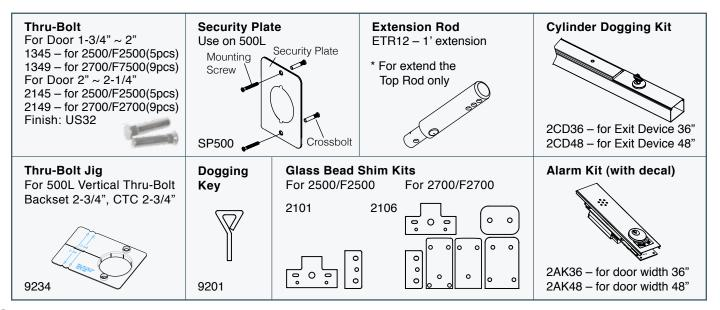
OUTSIDE TRIMS



STRIKES & FILLERS



ACCESSORIES



DESIGN

- · Alarm units have an internal horn. When the push rail is depressed, the horn sounds to provide an audible signal that the door has been opened and violated.
- · The alarm unit has a 2~2.5 minute alarm cutoff (factory pre-set.) This feature can also be manually reset.
- Jumper cable is provided to switch to continuous alarm.
- · When battery is weak, the horn will emit an intermittent signal.
- · Alarm units are supplied with two switches. One switch monitors the push rail and the other switch monitors the latch bolt for full security.
- · Alarm unit includes "EMERGENCY EXIT ONLY ALARM WILL SOUND" decal to be applied on the door or unit itself



9100/F9100 Series Heavy Duty Mullion - Screw Locking 9200/F9200 Series Heavy Duty Mullion - Cylinder Locking



Removable Mullions are applied to Rim Type Exit Devices on non-fire or fire rated pairs of doors. They are designed for faster and easily removing from the top bracket by a simple operation of screw or rim cylinder when a clear, unobstructed large opening is required. When the mullion is re-installed, the unit will self lock in place without use of a screw driver or cylinder key. Each removable mullion set includes top bracket set & bottom bracket set, mullion tube, shims. Fire-rated mullion is certified by UL



9100/9200 for use with Panic-Rated Rim Exit Devices on no-fire pairs of doors F9100/F9200 for use with Fire-Rated Rim Exit Devices on fire-rated pairs of doors





SPECIFICATIONS

MULLION TUBE

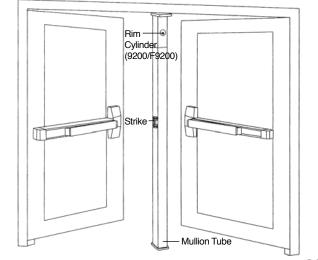
2" (51 mm) wide x 3" (76mm) deep, with wall thickness of 1/8" (3mm),
 11 Gauge Steel Tube.

• 7' (2134mm), 8' (2438mm) or 10' (3048mm) three (3) sizes.

- MULLION SIZE
- Mullion may be field cut to fit proper size.

BOTTOM BRACKET

- TOP BRACKET
 Steel, using screw driver or key to remove the mullion in seconds.
 Mullion can be locked in top bracket easily without using screw driver or key.
- Steel, fixed by 4 hex bolts with nonferrous anchors.
- **SHIMS** 1/2" (13mm) and 5/8" (16mm) shims included.
- FINISH
- Gray baked powder coating only.

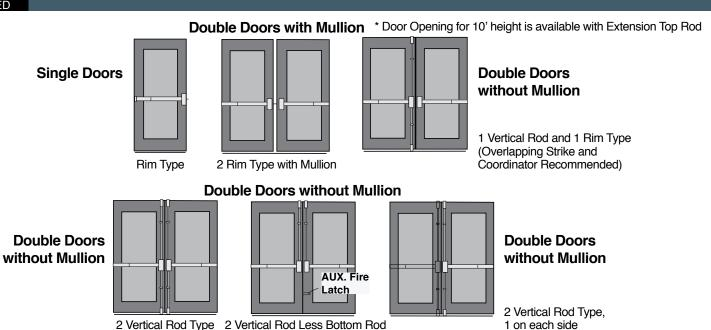




Exit Device Product Selector

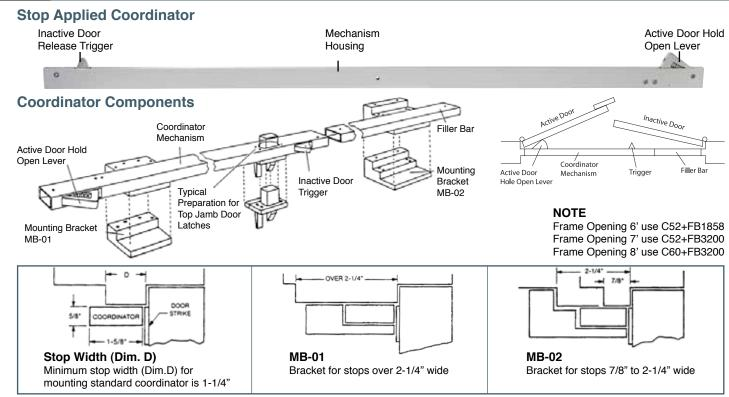
Accessories - Flush Bolts







Accessories - Door Coordinator



PRODUCT AVAILABILITY



ITEM	DESCRIPTION	FINISH
C52	Double Door Coordinator 52"	Aluminum
C60	Double Door Coordinator 60"	Duro
FB1858	18-5/8" Filler Bar for Coordinator	
FB3200	32" Filler Bar for Coordinator	
CB-01	Carry Bar	
MB-01	Mounting Bracket for Stops over 2-1/4" Wide	Black
MB-02	Mounting Bracket for Stops 7/8" to 2-1/4" Wide	

MANUAL FLUSH BOLT

EFB-01 For Metal Door

For use on hollow metal or fire rated doors.



Standard with 12" ext. rod, extra length available in size 18", 24", 36" & 48".

* Bolt head rod is adjustable

EFB-02

For Wood Door

For use with wood composite/ fire rated doors.

SELF LATCHING

FLUSH BOLT SET



AUTOMATIC FLUSH BOLT SET

AFB-01

For Metal Door
Faceplate: 1" x 6-3/4"
• 3hrs fire rating

Fully automatic -Bolts retract when active door is opened; bolts extend when active door is closed.

is closed.
Thermal lock automatically locks inactive door under high fire/heat conditions.
9278 dust proof strikes are recommended for use together.

* Bolt head rod is adjustable

UL LISTED

AFB-02

Faceplate: 1" x 8-1/2"

• 1-1/2hrs fire rating

released by pressing plunger - Inactive door will re-latch automatically when closed.
Thermal lock automatically locks inactive door under high fire/heat conditions.
9278 dust proof strikes are recommended for

use together.

SFB-01

For Metal Door

• 3hrs fire rating

Faceplate: 1" x 6-3/4"

Top bolt can be manually



SFB-02

For Wood Covered Composite Doors Faceplate: 1" x 8-1/2"



This combination eliminates the bottom flush bolt and eliminates floor preparation: Metal Door – 3hrs fire rating

Wood Door – 20mins fire rating

UL

AFB-19

Automatic Flush Bolt with Fire Bolt for metal door



AFB-29

Automatic Flush Bolt with Fire Bolt for wood door

for wood door

SFB-19

Self-Latching Flush Bolt with Fire Bolt for metal door



* Bolt head rod is adjustable

DUST PROOF STRIKE 9278

Spring loaded plunger returns to floor or threshold level anytime flushbolt is retracted.



AUXILIARY FIRE LATCH

9279 Installed

Installed in bottom door edge of active door to replace the bottom flush bolt. Temperature-actuated bolt automatic extends at 230F.





DISTRIBUTION BY:



Philadelphia Hardware Group Inc.

SAN DIEGO DISTRIBUTION CENTER

(Home Office) 6590 Top Gun Street San Diego, CA 92121 Tel: (858) 642-0450 Fax: (858) 642-0454

Toll Free Tel: 1-800-545-2309 Toll Free Fax: 1-800-828-0988 www.philihardware.com

CHICAGO DISTRIBUTION CENTER

3687 Darlene Court Aurora, IL 60504 Toll Free Tel: 1-800-545-2309

DALLAS DISTRIBUTION CENTER

4653 Leston Avenue, Suite 703 Dallas, TX 75247

Toll Free Tel: 1-800-545-2309

ATLANTA DISTRIBUTION CENTER

2319 Defoor Hills Road N.W. Atlanta, GA 30318

Toll Free Tel: 1-800-545-2309