



Always Striving.

BDF-1000 Barn Door Hardware

BDF-Series 1000

www.philihardware.com

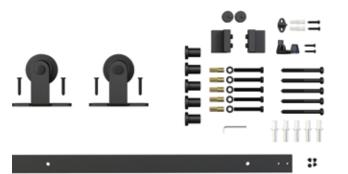
FEATURES

- Type: Top Mount Single Wheel
- Material: Metal Construction
- · Finish: Matte Black (powder-coated), Satin Nickel
- Designed for Wood Doors: 1-3/8" ~2-1/8" (thickness) Maximum Door Weight: 165 Lbs (smooth operation)
- Kit Includes:
 - 1 Hangers Set (pair)
 - 2 Track Stoppers
 - 5 Rail Mounting Clamps for Rail Size 6'6"
 - 6 Rail Mounting Clamps for Rail Size 8'0"
 - 1 Flat Track Rail, Length 6'6" or 8'0"
 - 1 Floor Bottom Guide
 - Mounting Screw Pack

-800-545-230

ITEMS

BDF1078 Top Mount Single Wheel Set 6'6" Finish: Matte Black, US15 Top Mount Single Wheel Set 8'0" **BDF1096** Finish: Matte Black, US15



www.philihardware.com

OUTSIDE TRIMS & PARTS

S1000 Soft Close Kit for Flat Track

1060 Flat Rail Joint with Screws



툛

* See Page 14 for Parts List

DIMENSIONS











1 - 8 0 0 - 5 4 5 - 2 3 0 9

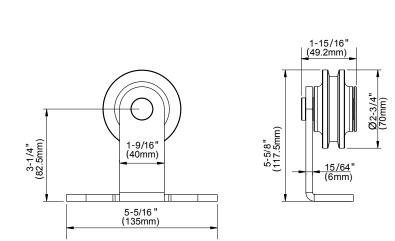
Standard: Meets Performance Requirements of ANSI/BHMA 156.14 for Sliding Doors by Exceeding 100,000 Cycles

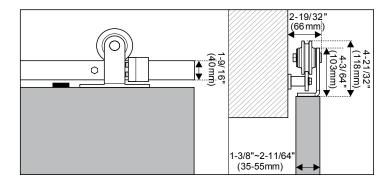
FP-800 8" Flush Pull (2-3/32"W x 8"H)

F8114

9" Pull (1-1/4"W x 9"H) 1-11/16" Projection

PL53





BDF-1100 Barn Door Hardware

BDF-Series 1100

vww.philihardware.com

FEATURES

- Type: Face Mount Strap Wheel
- Material: Metal Construction
- · Finish: Matte Black (powder-coated), Satin Nickel
- Designed for Wood Doors: 1-3/8" and 1-3/4" (thickness) Maximum Door Weight: 198 Lbs (smooth operation)
- Kit Includes:

1 Hangers Set (pair)

2 Track Stoppers

5 Rail Mounting Clamps for Rail Size 6'6"

6 Rail Mounting Clamps for Rail Size 8'0" 1 Flat Track Rail, Length 6'6" or 8'0"


1 Floor Bottom Guide

Mounting Screw Pack (for both 1-3/8" and 1-3/4" door thick)

-800-545-230

ITEMS

Face Mount Straight Strap Wheel Set 6'6" **BDF1178** Finish: Matte Black, US15 Face Mount Straight Strap Wheel Set 8'0" **BDF1196** Finish: Matte Black, US15





OUTSIDE TRIMS & PARTS

S1000 Soft Close Kit for Flat Track

ā

1060 Flat Rail Joint with Screws



* See Page 14 for Parts List

DIMENSIONS



а





1 - 8 0 0 - 5 4 5 - 2 3 0 9

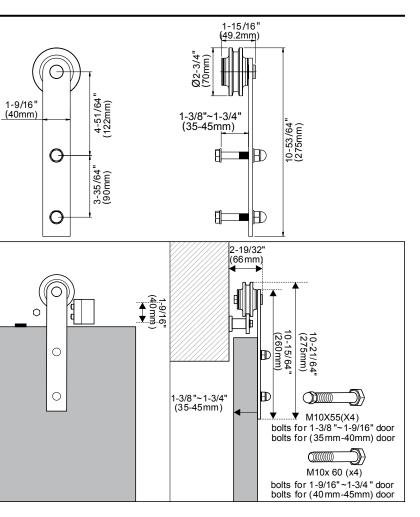
Standard: Meets Performance Requirements of ANSI/BHMA 156.14 for Sliding Doors by Exceeding 100,000 Cycles

FP-800 8" Flush Pull (2-3/32"W x 8"H)

F8114

9" Pull (1-1/4"W x 9"H) 1-11/16" Projection

PL53



BDF-1200 Barn Door Hardware

BDF-Series 1200

vww.philihardware.com

FEATURES

- Type: Face Mount Bent Strap Wheel
- Material: Metal Construction
- · Finish: Matte Black (powder-coated), Satin Nickel
- Designed for Wood Doors: 1-3/8" and 1-3/4" (thickness) Maximum Door Weight: 198 Lbs (smooth operation)
- Kit Includes:
 - 1 Hangers Set (pair)
 - 2 Track Stoppers

5 Rail Mounting Clamps for Rail Size 6'6"

6 Rail Mounting Clamps for Rail Size 8'0" 1 Flat Track Rail, Length 6'6" or 8'0"

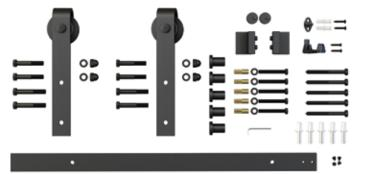
1 Floor Bottom Guide

Mounting Screw Pack (for both 1-3/8" and 1-3/4" door thick)

-800-545-230

ITEMS

- Face Mount Bent Strap Wheel Set 6'6" **BDF1278** Finish: Matte Black, US15 Face Mount Bent Strap Wheel Set 8'0" **BDF1296**
 - Finish: Matte Black, US15



www.philihardware.com

OUTSIDE TRIMS & PARTS

S1000 Soft Close Kit for Flat Track

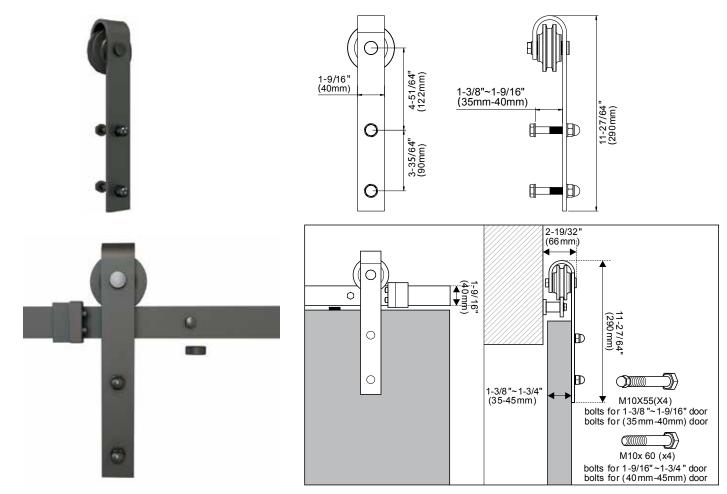
ā

1060 Flat Rail Joint with Screws



* See Page 14 for Parts List

DIMENSIONS









1 - 8 0 0 - 5 4 5 - 2 3 0 9

Standard: Meets Performance Requirements of ANSI/BHMA 156.14 for Sliding Doors by Exceeding 100,000 Cycles

FP-800 8" Flush Pull (2-3/32"W x 8"H)

F8114

9" Pull (1-1/4"W x 9"H) 1-11/16" Projection

PL53



BDR-2000 Barn Door Hardware

BDR-Series 2000

ww.philihardware.com

FEATURES

- Type: Top Mount Single Wheel
- Material: Rust-resistant 304 Stainless Steel Construction with Nylon Coated Rollers
- Finish: Satin Stainless Steel
- Designed for Wood Doors: 1-3/8" ~2-1/8" (thickness) Maximum Door Weight: 165 Lbs (smooth operation)
- Kit Includes:
 - 1 Hangers Set (pair)
 - 2 Track Stoppers
 - 4 Rail Mounting Clamps for Rail Size 6'6" 5 Rail Mounting Clamps for Rail Size 8'0"
 - 1 Round ø1 Track Rail, Length 6'6" or 8'0"
 - 1 Floor Bottom Guide
 - Mounting Screw Pack

-800-545-230

ITEMS

BDR2078 Top Mount Single Wheel Set 6'6" Finish: US32D Top Mount Single Wheel Set 8'0" **BDR2096** Finish: US32D



www.philihardware.com

OUTSIDE TRIMS & PARTS

2060 Round Rail Joint



* See Page 14 for Parts List

DIMENSIONS









1 - 8 0 0 - 5 4 5 - 2 3 0 9

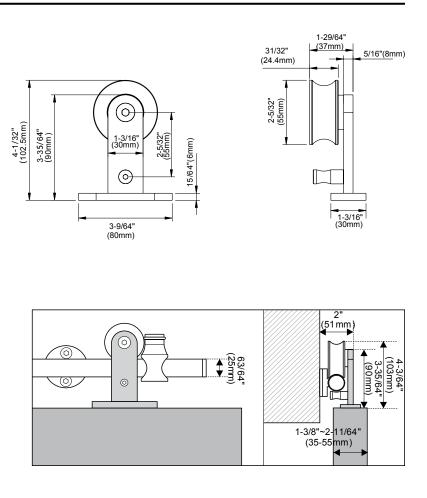
Standard: Meets Performance Requirements of ANSI/BHMA 156.14 for Sliding Doors by Exceeding 100,000 Cycles

FP-800 8" Flush Pull (2-3/32"W x 8"H)

F8114

9" Pull (1-1/4"W x 9"H) 1-11/16" Projection

PL53



BDR-2100 Barn Door Hardware

BDR-Series 2100

ww.philihardware.com

FEATURES

- Type: Top Mount Dual Wheel
- Material: Rust-resistant 304 Stainless Steel Construction with Nylon Coated Rollers
- Finish: Satin Stainless Steel
- Designed for Wood Doors: 1-3/8" ~2-1/8" (thickness) Maximum Door Weight: 250 Lbs (smooth operation)
- Kit Includes:
 - 1 Hangers Set (pair)
 - 2 Track Stoppers
 - 4 Rail Mounting Clamps for Rail Size 6'6"
 - 5 Rail Mounting Clamps for Rail Size 8'0"
 - 1 Round ø1 Track Rail, Length 6'6" or 8'0"
 - 1 Floor Bottom Guide
 - Mounting Screw Pack and Roller Tool

-800-545-230

ITEMS

ALD =

BDR2178 Top Mount Dual Wheel Set 6'6" Finish: US32D Top Mount Dual Wheel Set 8'0" **BDR2196** Finish: US32D

www.philihardware.com

OUTSIDE TRIMS & PARTS

2060 Round Rail Joint



* See Page 14 for Parts List

DIMENSIONS









1 - 8 0 0 - 5 4 5 - 2 3 0 9

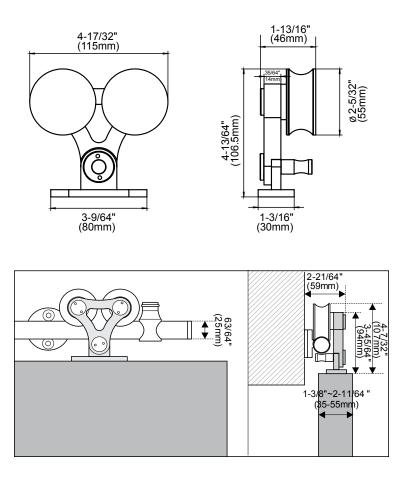
Standard: Meets Performance Requirements of ANSI/BHMA 156.14 for Sliding Doors by Exceeding 100,000 Cycles

FP-800 8" Flush Pull (2-3/32"W x 8"H)

F8114

9" Pull (1-1/4"W x 9"H) 1-11/16" Projection

PL53



BDR-2200 Barn Door Hardware

BDR-Series 2200

ww.philihardware.com

FEATURES

- Type: Face Mount Bent Strap Wheel
- Material: Rust-resistant 304 Stainless Steel Construction with Nylon Coated Rollers
- Finish: Satin Stainless Steel
- Designed for Wood Doors: 1-3/8" and 1-3/4" (thickness) Maximum Door Weight: 198 Lbs (smooth operation)
- Kit Includes:
 - 1 Hangers Set (pair)
 - 2 Track Stoppers
 - 4 Rail Mounting Clamps for Rail Size 6'6"
 - 5 Rail Mounting Clamps for Rail Size 8'0"
 - 1 Round ø1 Track Rail, Length 6'6" or 8'0"
 - 1 Floor Bottom Guide
 - Mounting Screw Pack and Roller Tool (for both 1-3/8" and 1-3/4" door thick)

ITEMS

-800-545-23(

- **BDR2278** Face Mount Bent Strap Wheel Set 6'6" Finish: US32D Face Mount Bent Strap Wheel Set 8'0" **BDR2296**
 - Finish: US32D

臣臣 m

(1)

www.philihardware.com

OUTSIDE TRIMS & PARTS

2060 Round Rail Joint

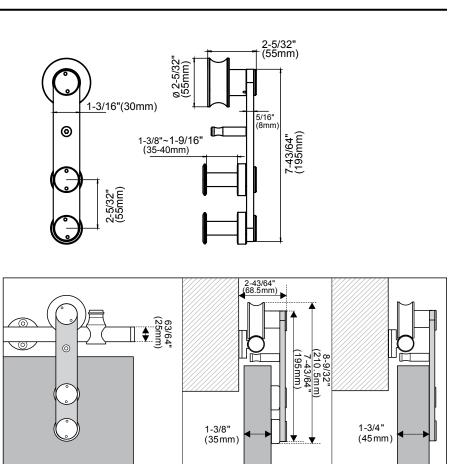


* See Page 14 for Parts List

DIMENSIONS











1 - 8 0 0 - 5 4 5 - 2 3 0 9

Standard: Meets Performance Requirements of ANSI/BHMA 156.14 for Sliding Doors by Exceeding 100,000 Cycles

FP-800 8" Flush Pull (2-3/32"W x 8"H)

F8114

9" Pull (1-1/4"W x 9"H) 1-11/16" Projection

PL53



BDR-2300S Soft Closing Type

ww.philihardware.com

FEATURES

- Type: Top Mount Single Wheel Soft-closing Kit
- Material: Rust-resistant 304 Stainless Steel Construction with Nylon Coated Rollers
- Finish: Satin Stainless Steel
- Designed for Wood Doors: 1-3/8" ~2-1/8" (thickness) Maximum Door Weight: 165 Lbs (smooth operation)
- Kit Includes:
 - 1 Hangers Set (pair)
 - 1 Soft Close Kit for Round Track (set) 2 Track Stoppers 4 Rail Mounting Clamps for Rail Size 6'6" 5 Rail Mounting Clamps for Rail Size 8'0" 1 Round ø1 Track Rail, Length 6'6" or 8'0"
 - 1 Floor Bottom Guide
 - Mounting Screw Pack

ITEMS & KITS

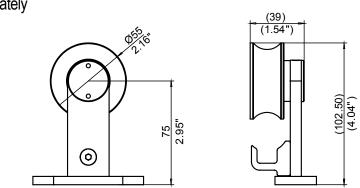
- BDR2378S Top Mount Single Wheel Set with Soft Closer 6'6" Finish: US32D
- BDR2396S Top Mount Single Wheel Set with Soft Closer 8'0" Finish: US32D

PACKAGING

• 1 Set Hardware Kits/Box, Hanger Set be Packed Separately

DIMENSIONS





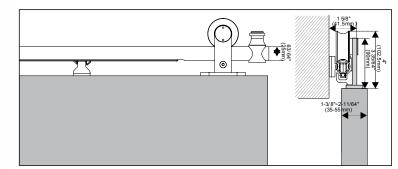
22

Ξ

3)

Standard: Meets Performance Requirements of ANSI/BHMA 156.14 for Sliding Doors by Exceeding 100,000 Cycles

黒田



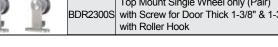
Parts List

www.philihardware.com

BDF-Series

IMAGE	ITEM	DESCRIPTION	IMAGE	ITEM	DESCRIPTION
Strap Wheel only (Pair)			Strap Wheel only (Pair)		
	BDF1000	Top mount single wheel only (Pair) with screw for door thick 1-3/8" & 1-3/4"		BDR2000	Top mount single wheel only (Pair) with screw for door thick 1-3/8" & 1-3/4"
	BDF1100	Face mount strap wheel only (Pair) with screw for door thick 1-3/8" & 1-3/4"		BDR2100	Top mount dual wheel only (Pair) with screw for door thick 1-3/8" & 1-3/4"
	BDF1200	Face mount Bent strap wheel only (Pair) with screw for door thick 1-3/8" & 1-3/4"		BDR2200	Face mount strap wheel only (Pair) with screw for door thick 1-3/8" & 1-3/4"
⊢, ⊢,			Barn Door Hardy	vare Kits	with Rail, Less Strap Wheel
Barn Door Hardware Kits with Rail, Less Strap Wheel			Sees BE 1Y	BDR78	Barn Door Hardware Kits with Rail 6'6" 4pcs Clamp Fixing
	BDF78	Barn Door Hardware Kits with Rail 6'6" 5pcs Clamp Fixing		BDR96	Barn Door Hardware Kits with Rail 8'0"
	BDF96	Barn Door Hardware Kits with Rail 8'0" 6pcs Clamp Fixing	Parts		5pcs Clamp Fixing
Parts				2010	Track Stopper
()	1010	Track Stopper	-	2020	Clamp Fixing for Track with Bolt
6	1020	Clamp Fixing for Track with Bolt	9	R78C	End Cap for Round Rail
	1030	Face Mount Strap Bolts for 1-3/8" and 1-3/4" Door Thick		2030	Screw Post Set for 1-3/8"&1-3/4" Door Thio 1-3/4" Door Thick Mount w/o Spacer
	1040	Anti Jump Block	0	2040	Roller Shape Spacer only for Door Thick 1-3/8"
	1050	Floor Door Guide		2050	Floor Door Guide
4	1051	Wall Mount Door Guide for Door Fitting 1-3/8"~1-3/4"	Optional	2051	Floor Door Guide
	1052	Adjustable Floor Door Guide for Door Fitting 1-3/8"~1-3/4"		1051	Wall Mount Door Guide for Door Fitting 1-3/8"~1-3/4"
Optional	1060	Flat Rail Joint with Screws	Optional	2052	Adjustable Floor Door Guide for Door Fitting 1-3/8"~1-3/4"
	F7834	Flat Track with Track Joint Hole and Hole Plug 6'6"		S7800	Round Track with Track Joint Hole and Hole Plug 6'6"
	F9600	Flat Track with Track Joint Hole and Hole Plug 8'0"		S9600	Round Track with Track Joint Hole and Hole Plug 8'0"
	S1000	Soft Close Kit for Flat Track (Set)	THE	2060	Round Rail Joint with Screws
			>	2070	Straight StrapRoller Tool
			Barn Door Hardward	e Kits with	Rail and Soft Closer, Less Strap Whee
BDR-Soft Closing Type				BDR78S	Barn Door Hardware Kits with Rail 6'6" 4pcs Clamp Fixing, with Soft Closer Set
Strap Wheel only (Pair)			22 [31] [1] [1] [1] [1] [1] [1] [1] [1] [1] [BDR96S	Barn Door Hardware Kits with Rail 8'0" 5pcs Clamp Fixing, with Soft Closer Set
Strap wheel only	(Fair)	Top Mount Single Wheel only (Pair)	Parts * Other Parts Refer to BDR-Series Above		
60 60	BDR2300S			S2000	Soft Close Kit for Round Track (set)







1-800-545-2309

BDR-Series

DISTRIBUTION BY:



Philadelphia Hardware Group Inc.

SAN DIEGO DISTRIBUTION CENTER

(Home Office) 6590 Top Gun Street San Diego, CA 92121 Tel: (858) 642-0450 Fax: (858) 642-0454 Toll Free Tel: 1-800-545-2309 Toll Free Fax: 1-800-828-0988 www.philihardware.com

CHICAGO DISTRIBUTION CENTER

3687 Darlene Court Aurora, IL 60504 Toll Free Tel: 1-800-545-2309

DALLAS DISTRIBUTION CENTER

4653 Leston Avenue, Suite 703 Dallas, TX 75247 Toll Free Tel: 1-800-545-2309

ATLANTA DISTRIBUTION CENTER

2319 Defoor Hills Road N.W. Atlanta, GA 30318 Toll Free Tel: 1-800-545-2309

Copyright ©2018 Philadelphia Hardware Group Inc. All rights reserved.